



### **TECHNICAL DATA SHEET**

PE15A5072

The PE15A5071 is a high power amplifier that operates from 8 GHz to 12 GHz and generates 40 watts of saturated output power. The module utilizes Gallium Nitride (GaN) and chip-and-wire technology in the manufacturing process that ensures state-of-the-art power performance with excellent power-to-volume ratio that's ideal for broadband high power linear applications. This Class AB amplifier is designed for a 50 ohm input/output impedance and offers high efficiency and high linearity, operating over a wide dynamic range with impressive typical performance that includes 46 dB gain, 15% power added efficiency, ±2 dB gain flatness, -25 dBc harmonic suppression, -60 dBc Spurious, and a maximum input power level of +10 dBm. Typical DC bias requirements include +28V and 5A of current. The module uses an SMA female input and output connector. The DC interface incorporates a Hybrid D-Sub 7 pin male connector for DC bias, Enable with TTL logic control, Current Sense, and Temperature Sense functions. A mating female D-SUB socket connector is included. The rugged amplifier design operates over wide temperature range from -20°C and +60°C and can withstand relative humidity exposure up to 95% maximum. An available heatsink with cooling fan (model PE15G5068F) is recommended to maintain an optimum baseplate temperature during operation.

#### **Features**

- · GaN Design
- 8 GHz to 12 GHz Frequency Range
- Psat 40 Watts typ
- Power Gain: 46 dB typ
- Power Added Efficiency: 15%
- · Gain Flatness ±2 dB typ
- Enable with TTL Logic Control
- Current and Temperature Sense Functions

- 50 Ohms Input and Output Matched
- · Broadband and High power
- High Efficiency
- Low Distortion
- Class AB
- D-Sub Control Connector with Mating Female Connector
- Optional Heatsink Available: Model PE15G5068F

#### **Applications**

- Military Radio
- Communication Systems
- High Gain Driver Power Amplifier
- High Gain Output Power Amplifier
- Test and Measurement applications

Electrical Specifications (TA = +25°C, DC Voltage = 28Volts, DC Current = 9A)

Description	Minimum	Typical	Maximum	Units
Frequency Range	8		12	GHz
Small Signal Gain		46		dB
Gain Flatness		±2		dB
Pout at Sat.		+46		dBm
Efficiency (PAE)		15		%
Harmonics @25 Watts		-25		dBc
Spurious @25 Watts		-60		dBc
Impedance (Input)		50		Ohms
Impedance (Output)		50		Ohms
Input VSWR			3:1	
Input Return Loss			-10	dB
Operating DC Voltage	26	28	30	Volts
Operating DC Current @35 Watts		9		Α

Click the following link (or enter part number in "SEARCH" on website) to obtain additional part information including price, inventory and certifications: 46 dB Gain, 40 Watt Psat, 8 GHz to 12 GHz, High Power GaN Amplifier, SMA, Class AB PE15A5072

Pasternack Enterprises, Inc. • P.O. Box 16759, Irvine, CA 92623 **Phone:** (866) 727-8376 or (949) 261-1920 • **Fax:** (949) 261-7451





## **TECHNICAL DATA SHEET**

### PE15A5072

OFF/ON Switch Time (10% to 90%)		2	5	μs
Operating Temperature Range	-20		+60	°C

Electrical Specification Notes: Allow for 20% Increased DC Current during initial power-up stage

#### **Absolute Maximum Rating**

Parameter	Rating		
Input RF drive level without damage	+10 dBm (Max)		
Load VSWR @ Pout = 30 W	<ul> <li>∞ @ all load phase &amp; amplitude for duration of 1 minute;</li> <li>3:1 @ all load phase &amp; amplitude continuous</li> </ul>		
Over Temperature	85°C heatsink [restored @ 60°C]		



ESD Sensitive Material, Transport material in Approved ESD bags. Handle only in approved ESD Workstation.

### **Mechanical Specifications**

-	٠		
٠.	п	7	^

 Length
 6.3 in [160.02 mm]

 Width
 4.7 in [119.38 mm]

 Height
 0.86 in [21.84 mm]

 Weight
 4.4 lbs [2 kg]

 Input Connector
 SMA Female

 Output Connector
 SMA Female

Bias Connector Hybrid 7-Pin D-Subminiature Male

### **Environmental Specifications**

#### **Temperature**

Operating Range -20 to +60 deg C
Storage Range -40 to +65 deg C
Humidity 95% Non-Condensing
Shock Normal Truck Transport
Vibration Normal Truck Transport

Click the following link (or enter part number in "SEARCH" on website) to obtain additional part information including price, inventory and certifications: 46 dB Gain, 40 Watt Psat, 8 GHz to 12 GHz, High Power GaN Amplifier, SMA, Class AB PE15A5072

Pasternack Enterprises, Inc. • P.O. Box 16759, Irvine, CA 92623 **Phone:** (866) 727-8376 or (949) 261-1920 • **Fax:** (949) 261-7451





# **TECHNICAL DATA SHEET**

PE15A5072

Compliance Certifications (see product page for current document)

### **Plotted and Other Data**

Notes:

- Values at +25 °C, sea level
- Heatsink Required for Proper Operation Recommended Model: PE15G5068F

Click the following link (or enter part number in "SEARCH" on website) to obtain additional part information including price, inventory and certifications: 46 dB Gain, 40 Watt Psat, 8 GHz to 12 GHz, High Power GaN Amplifier, SMA, Class AB PE15A5072

Pasternack Enterprises, Inc. • P.O. Box 16759, Irvine, CA 92623 **Phone:** (866) 727-8376 or (949) 261-1920 • **Fax:** (949) 261-7451





## **TECHNICAL DATA SHEET**

PE15A5072

### **Amplifier Power-up Precautions**

- 1.) Confirm that proper ESD precautions and controls are always in place before handling any Amplifier module.
- 2.) Confirm adequate thermal management is in place to effectively dissipate heat away from the Amplifier package. The Amplifier operational baseplate temperature must be within the operational temperature range stated in the Amplifier datasheet. Depending on the design and thermal requirements, using a heatsink with cooling fan is always recommended for safe reliable operation. A heat sink without a cooling fan may also be used. Damage caused from overheating will void the warranty.
- 3.) Confirm adequate system grounding is established. The DC power supply and Amplifier must have a common ground in order to operate properly.
- 4.) Power Amplifiers may require additional DC Current when initially powered-up. Depending on the design, the input current draw could range from an additional 10% to 100% above the maximum rated DC current of the Amplifier. This varies based on product part number.
- 5.) Confirm the DC power supply, if limited, is set to allow for additional start-up current that's rated for the Power Amplifier.
- 6.) Confirm the system is designed and calibrated for 50 ohms. Any impedance mismatch may cause performance issues.
- 7.) Preform a CALIBRATION (if required) with the loads before connecting the Amplifier to the Network Analyzer to ensure proper performance.
- 8.) Use a fixed attenuator between the signal source and input port of the Amplifier to optimize the input VSWR match.
- 9.) Confirm the input power level at the input port of the amplifier does not exceed the maximum rated limit for input power (as stated in the Amplifier datasheet).

P<sub>in</sub> for Small Signal Gain = P1dB-SSG-10 dB P<sub>in</sub> for P1dB = P1dB-SSG+1 dB

- 10.) Confirm the Network Analyzer is always connected to the Amplifier first before DC power is applied to the Amplifier.
- 11.) As long as the input and output ports of the amplifier are connected to a 500hm load and RF signal power is applied, the Amplifier can be powered up with DC voltage.
- 12.) Confirm the Amplifier output load is matched for a 50 Ohm impedance and will not exceed the maximum rated VSWR or Return Loss limit for the Amplifier. Exceeding the maximum rated VSWR or Return Loss limit will result in reflected signal power that could damage the Amplifier and void the warranty.
- 13.) **Power Amplifier connected to an Antenna for signal transmission** It's strongly recommended to use a high power fixed attenuator pad or an Isolator between the output port of the Amplifier and input port to the antenna. Any reflected signal power due to impedance mismatch will likely damage the Amplifier and void the warranty.
- 14.) The attenuator or isolator used at the output port of the Amplifier must be rated to handle the output power level and operational frequency band of the amplifier.

Click the following link (or enter part number in "SEARCH" on website) to obtain additional part information including price, inventory and certifications: 46 dB Gain, 40 Watt Psat, 8 GHz to 12 GHz, High Power GaN Amplifier, SMA, Class AB PE15A5072

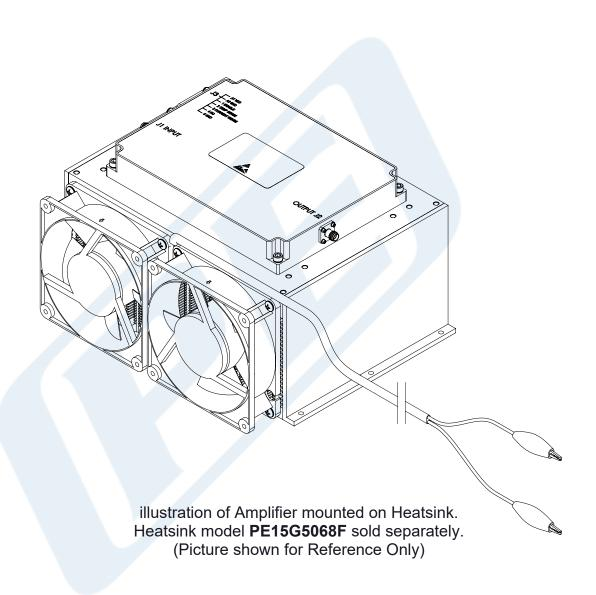
Pasternack Enterprises, Inc. • P.O. Box 16759, Irvine, CA 92623 **Phone:** (866) 727-8376 or (949) 261-1920 • **Fax:** (949) 261-7451





## **TECHNICAL DATA SHEET**

PE15A5072



Click the following link (or enter part number in "SEARCH" on website) to obtain additional part information including price, inventory and certifications: 46 dB Gain, 40 Watt Psat, 8 GHz to 12 GHz, High Power GaN Amplifier, SMA, Class AB PE15A5072

Pasternack Enterprises, Inc. • P.O. Box 16759, Irvine, CA 92623 **Phone:** (866) 727-8376 or (949) 261-1920 • **Fax:** (949) 261-7451

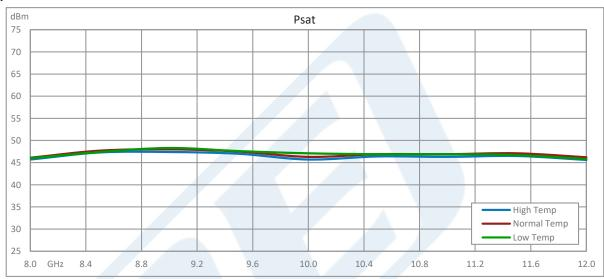


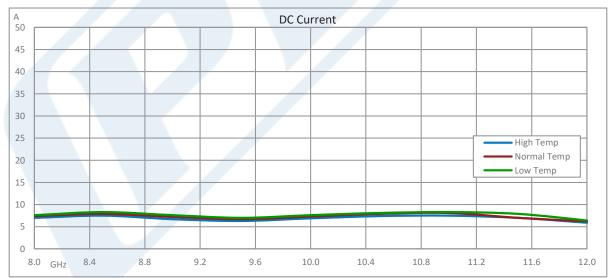


## **TECHNICAL DATA SHEET**

## PE15A5072

#### **Typical Performance Data**





Click the following link (or enter part number in "SEARCH" on website) to obtain additional part information including price, inventory and certifications: 46 dB Gain, 40 Watt Psat, 8 GHz to 12 GHz, High Power GaN Amplifier, SMA, Class AB PE15A5072

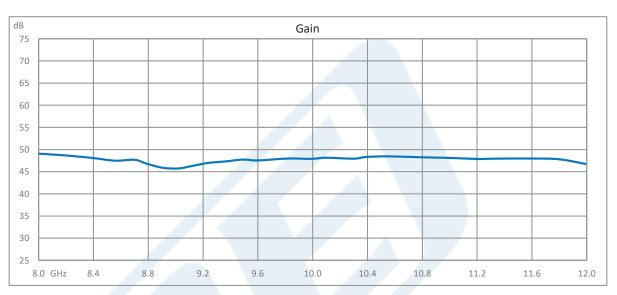
Pasternack Enterprises, Inc. • P.O. Box 16759, Irvine, CA 92623 **Phone:** (866) 727-8376 or (949) 261-1920 • **Fax:** (949) 261-7451

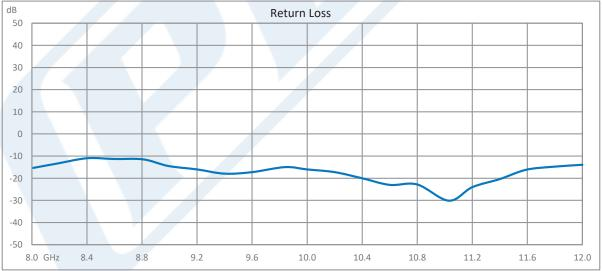




## **TECHNICAL DATA SHEET**

## PE15A5072





Click the following link (or enter part number in "SEARCH" on website) to obtain additional part information including price, inventory and certifications: 46 dB Gain, 40 Watt Psat, 8 GHz to 12 GHz, High Power GaN Amplifier, SMA, Class AB PE15A5072

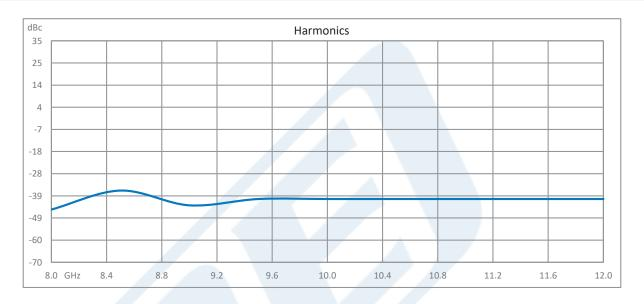
Pasternack Enterprises, Inc. • P.O. Box 16759, Irvine, CA 92623 **Phone:** (866) 727-8376 or (949) 261-1920 • **Fax:** (949) 261-7451





## **TECHNICAL DATA SHEET**

### PE15A5072



46 dB Gain, 40 Watt Psat, 8 GHz to 12 GHz, High Power GaN Amplifier, SMA, Class AB from Pasternack Enterprises has same day shipment for domestic and International orders. Our RF, microwave and millimeter wave products maintain a 99.4% availability and are part of the broadest selection in the industry.

Click the following link (or enter part number in "SEARCH" on website) to obtain additional part information including price, inventory and certifications: 46 dB Gain, 40 Watt Psat, 8 GHz to 12 GHz, High Power GaN Amplifier, SMA, Class AB PE15A5072

URL: https://www.pasternack.com/12-ghz-high-power-amplifier-sma-pe15a5072-p.aspx

The information contained in this document is accurate to the best of our knowledge and representative of the part described herein. It may be necessary to make modifications to the part and/or the documentation of the part, in order to implement improvements. Pasternack reserves the right to make such changes as required. Unless otherwise stated, all specifications are nominal. Pasternack does not make any representation or warranty regarding the suitability of the part described herein for any particular purpose, and Pasternack does not assume any liability arising out of the use of any part or documentation.

# PE15A5072 CAD Drawing

46 dB Gain, 40 Watt Psat, 8 GHz to 12 GHz, High Power GaN Amplifier, SMA, Class AB

