product datasheet arralis.com

# Sub-Harmonic Mixer

K-SHM-2225 Previously named LE-Ka1340309 GaAs MMIC Sub-Harmonic Mixer 22.5 - 25 GHz

## **Overview**

K-SHM-2225 is a GaAs MMIC sub-harmonic mixer, covering frequencies from 22.5GHz to 25GHz with LO signals in the range of 10.8GHz to 13.6GHz. This MMIC MMIC incorporates an anti-parallel diode pair and is useable for LO drive levels of <10dBm at the first sub-harmonic frequency, with conversion losses <16dB achieved with an LO power of 8dBm.

The MMIC is fully passivated for additional protection and has all bond pads and backside gold plated. The MMIC is compatible with precision die attach methods, as well as thermo-compression and thermosonic wire bonding, making it ideal for MCM and hybrid microcircuit applications. All data shown is measured with the chip in a 50 Ohm environment and contacted with RF probes.

#### Features

- 22.5 25GHz.
- <16dB conversion loss.</li>
- Low LO drive level requirement.

## Applications

- Phase-locked loops.
- High speed data communications.
- Space communications.
- IOT.
- Security.

Arralis	K band Datasheet	K-SHM-2225	Issue date: 30 April 21	DOC REV 3	Page 1 of 7
---------	------------------	------------	-------------------------	-----------	-------------

#### www.arralis.com

## **Specification Overview**

Parameter	Min.	Тур.	Max.	Units	Comments
RF Frequency	22.5		25	GHz	
LO Frequency	10.8	12	13.6	GHz	Fixed RF = 24GHz
IF Frequency	0		3.2	GHz	Fixed RF = 24GHz
Conversion Loss		15.5		dB	

#### Notes

All tests are carried out at 25°C.

# **Absolute Maximum Ratings**

Parameter	Rating		
RF Drive Level (OUT, 24, 12REF)	25dBm		
Storage Temperature	−65°C to +150°C		
Channel Temperature	+150°C		
Operating Temperature	-40°C to +85°C		

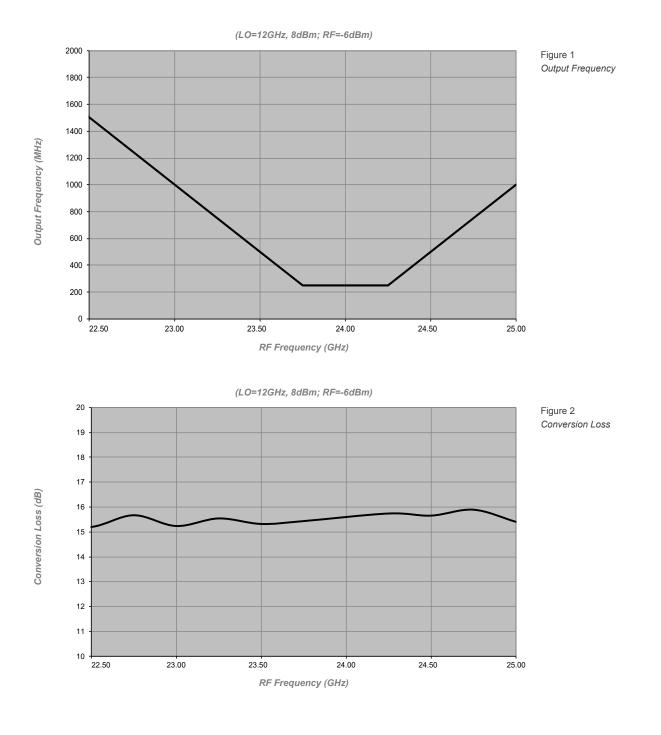


ESD (electrostatic discharge) sensitive device. Charged devices and circuit boards can discharge without detection. Although this product features proprietary protection circuitry, damage may occur on devices subjected to ESD. Proper ESD precautions should be taken to avoid performance degradation or loss of functionality.

Arralis K band Datashe	t K-SHM-2225	Issue date: 30 April 21	DOC REV 3	Page 2 of 7
------------------------	--------------	-------------------------	-----------	-------------

GaAs MMIC Sub-Harmonic Mixer 22.5 - 25GHz product datasheet

## **Measured Performance Data**

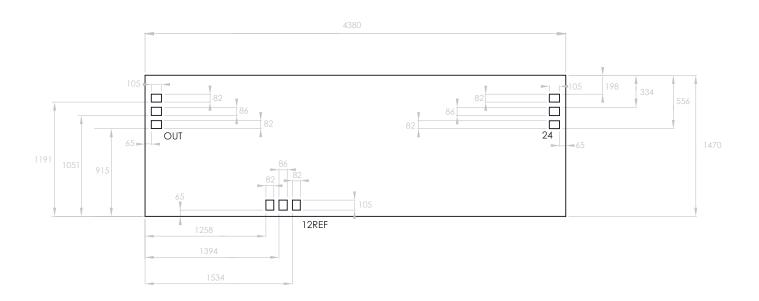


Arralis K band Datasheet K-SHM	25 Issue date: 30 April 21 DOC REV 3 Page 3 of 7
--------------------------------	--

GaAs MMIC Sub-Harmonic Mixer 22.5 - 25GHz product datasheet

www.arralis.com

## **Outline Drawing**



#### Notes

- 1. All dimensions are in um.
- 2. RF bond pads are 105 x 80um.
- 3. All pads have gold metalisation.
- 4. Gold backside metalisation.
- 5. Backside metal is ground.
- 6. Die thickness is 100um

#### **Die Packing Information**

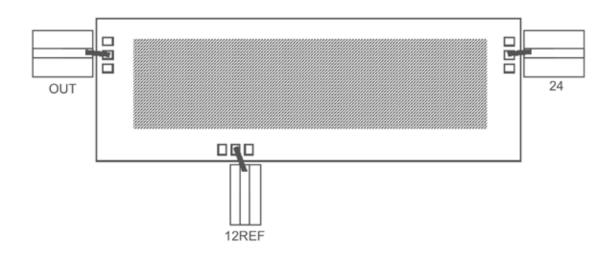
All die are delivered using gel-paks unless otherwise requested.

Arralis K band Datasheet K-SHM	5 Issue date: 30 April 21 DOC REV 3 Page 4 of 7
--------------------------------	---

# **Pad Descriptions**

Name	Description
OUT	Output IF frequency pad
12REF	Input pad for sub-harmonic LO signal
24	Input pad for RF signal
воттом	The die backside must be connected to RF/DC ground

# **Connection Configurations**



Arralis K band Datasheet K-SHM-2225 Issue date: 3	30 April 21 <b>DOC REV 3</b> Page 5 of 7
---	--

## **General Notes on Assembly**

Die should be mounted on conductive material such as gold-plated metal to provide a good ground and suitable heat sink, if necessary.

- Attaching the die using Au/Sn preforms is preferable. The Eutectic melt for Au/ Sn occurs at approximately 280°C so the die (plus mount and preform) is initially heated up to 180°C and then it is heated for approximately 10 seconds to 280°C using a nitrogen heat gun. The device will survive 10 seconds at this temperature. The static breakdown for GaAs devices is approximately 330°C.
- 2. Pure, dry nitrogen should be used as the heat source.
- If the devices cannot be lifted/ placed by a vacuum device, then ESD die-lifting tweezers are preferable.
- 4. Aluminium wire must not be used.

#### Disclaimer

The information contained herein is believed to be reliable; however, Arralis makes no warranties regarding the information and assumes no responsibility or liability whatsoever for the use of the information contained herein. All information is subject to change without notice, therefore customers should obtain the latest relevant information before placing orders for Arralis products. The information contained herein does not grant, explicitly or implicitly, to any party any patent rights, licenses, or any other intellectual property rights.

This information does not constitute a warranty with respect to the product described, and Arralis disclaims any and all warranties either expressed or implied, relating to sale and/or use of Arralis products including liability or warranties relating to fitness for a particular purpose, consequential or incidental damages, merchantability, or infringement of any patent, copyright or other intellectual property right.

Without limiting the generality of the foregoing, Arralis products are not warranted or authorised for use as critical components in medical, life-saving, or life-sustaining applications, or other applications where a failure would reasonably be expected to cause severe personal injury or death.

Copyright 2021 © Arralis

©2021 Arralis Ltd. All rights reserved. Trademarks and registered trademarks are the property of their respective owners.

Arralis	K band Datasheet	K-SHM-2225	Issue date: 30 April 21	DOC REV 3	Page 7 of 7
e: sales@arralis.com		arralis.com e: emilie.		ren@arralis.com	
t: +(44) 1793 239670 (UK)		+(1) 386 301 3249 (USA)			
Arralis European Offices			Arralis USA Office		